



PayGo User Guide

> Confidential, Proprietary and/or Trade Secret TM SM ® Trademark(s) of Black Knight IP Holding Company, LLC, or an affiliate. © 2016 Black Knight Technology Solutions, LLC. All Rights Reserved.

1





Table of Contents

Ρ	ayGo – User Guide
1.	Navigate to SiteXPro – Click Start Here 3 Begin Account Setup as a new PayGo User 4 Verify Your E-mail Address 5
2.	Begin Account Setup as a new PayGo User
3.	Verify Your E-mail Address
4.	PayGo Account Activation E-mail Confirmation
5.	E-mail Address confirmed!7
6.	Complete Account Setup – Provide Contact Information
7.	Terms of Use – Read and Accept to Continue
8.	Welcome to SiteXPro!
9.	Search for a property – select your SiteXPro reports – Add to Cart
10.	Get ready to checkout your Cart items
11.	Click the Purchase Button
12.	Enter your Credit Card information using Payeezy – First Data Corp
13.	Your Order is Complete – Confirm Order in Batch Summary Report
14.	View your Report Orders on the History Tab
15.	
S	tatement of Confidentiality





PayGo – User Guide

1. Navigate to SiteXPro – Click Start Here

Navigate to <u>www.SiteXPro.com</u> and click on the **Start Here** hyperlink to begin PayGo Account setup.







2. Begin Account Setup as a New PayGo User

Complete Username, E-mail address, Password and Security Questions to continue.

Pro™		FINANCIAL
	Question	ns? Call us (877) 436
Account Setup	2	
Please create a Username complete Account Setup. S	and Password and enter Security Questions. Your Email Address will need to be cor electing the Continue button sends an email to you with a link to confirm your Email , ne email to confirm and complete Account Setup.	
All fields marked with an as For immediate assitance, c	terisk(*) are required. ontact us at (877) 436-3282, Option 2, M-F, 7-5 pm PT.	
Username		
Create a Username	* UserName	
Email Address		
Enter your Email Address	* Enter email address	
Confirm your Email Addres	s * Confirm email address	
Referral		
Referred by	Select Referral if Applicable	
Password		
New Password	* View Password Rules	
Confirm Password	*	
Security Questions		
Security questions are used t	o verify your identify and reset your password online. Select three questions below a	nd provide
answers that you will rememb	ver.	
What is your mother's	maiden name? • *	
What was the name o	f the high school you attended' 🔻 \star	
What was the name o	f your first pet?	
	0	
I'm not a robot	reCAPTOHA Proug-Term	
	Continue D Cancel	

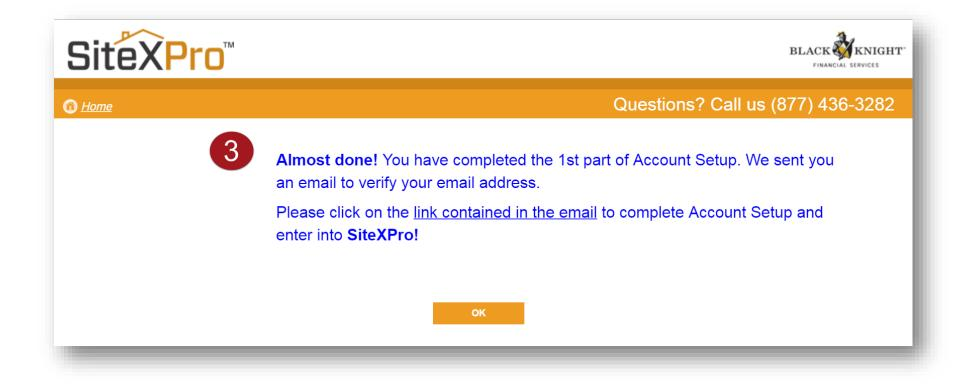






3. Verify Your E-mail Address

After completing **Account Setup** and clicking on the continue button, you will be required to **verify your e-mail address** in order to complete Account setup.





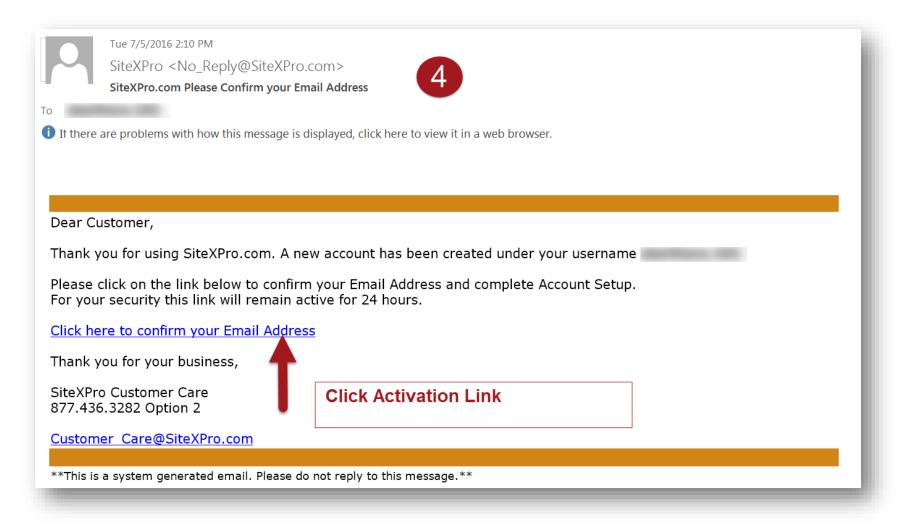
5





4. PayGo Account Activation E-mail Confirmation

Check your inbox for an e-mail from SiteXPro.com containing an activation link.

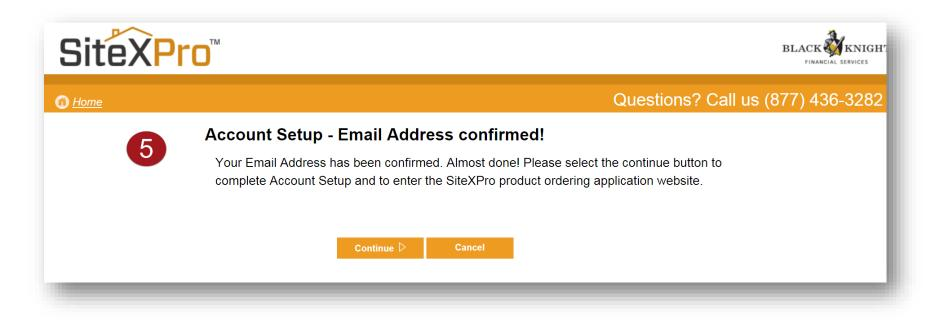






5. E-mail Address confirmed!

After clicking on the activation link, you will be taken back to the SiteXPro page, confirming Account Setup. Click the **Continue button** to proceed.









6. Complete Account Setup – Provide Contact Information

Contact Information (with a red asterisk) is required to continue.

Site	XPro™		BLACK A KNIGH
1 <u>Home</u>		Que	stions? Call us (877) 436-3282
	Account Setu	- Provide Contact Information.	
		account contact information below, then select the continue button. th an asterisk (*) are required. For immediate assistance, contact us at (877) 4	36-3282, Option 2, M-F, 7-5
	Account Inform	ation 6	
	Username		
	First Name	* First Name	
	Last Name	* Last Name	
	Title	Enter your title	
	Company	* Enter your Company name]
	Address	* Enter your Address	
	City	* Enter City]
	State	* Select State	•
	Zip	* Enter Zip code	
	Phone	* (888) 888-8888 Ext 888888	
	Industry	Select Industry	•
		Continue D Cancel	

Confidential, Proprietary and/or Trade Secret TM SM ® Trademark(s) of Black Knight IP Holding Company, LLC, or an affiliate. © 2016 Black Knight Technology Solutions, LLC. All Rights Reserved.

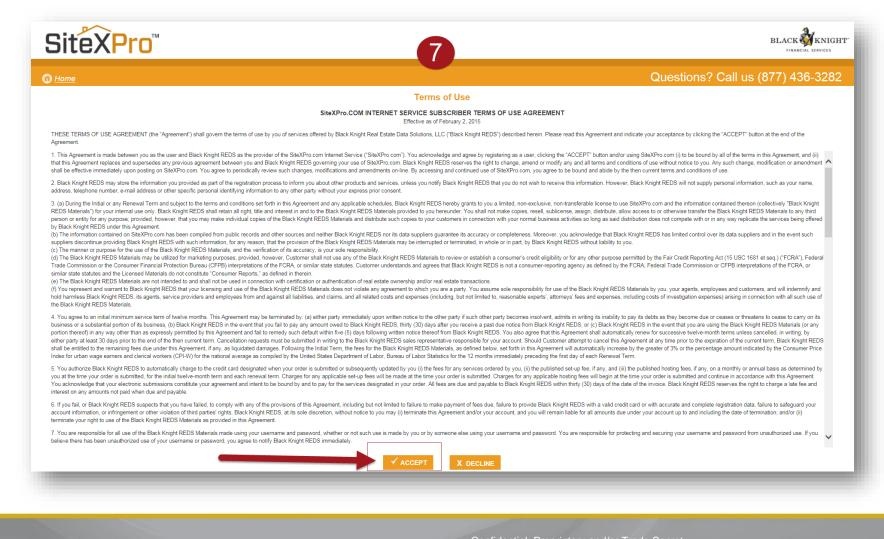
8





7. Terms of Use – Read and Accept to Continue

After completing the Contact Information page and clicking on **Continue**, you will be taken to the **Terms of Use page**. Please read the agreement and indicate acceptance by clicking the **Accept button**.

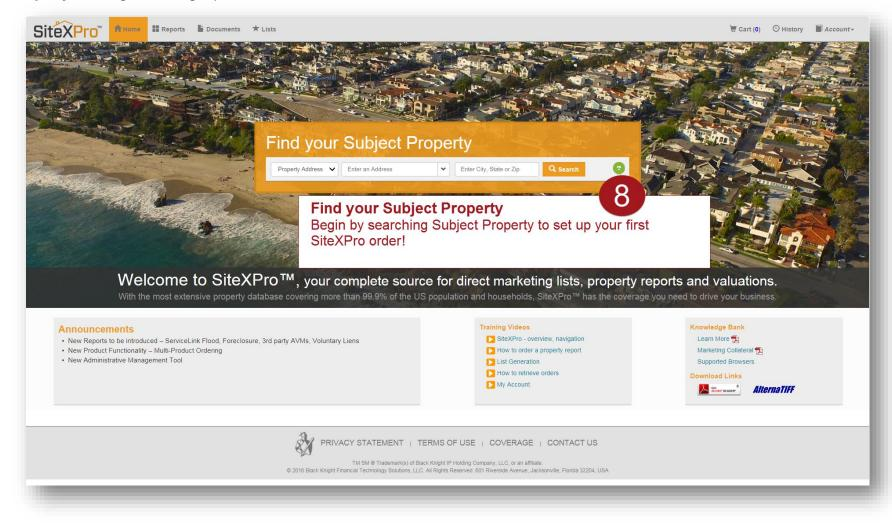






8. Welcome to SiteXPro!

After accepting the Terms of Use, you will be granted access to enter SiteXPro.com. You are now ready to find your first **Subject Property** and begin ordering reports.

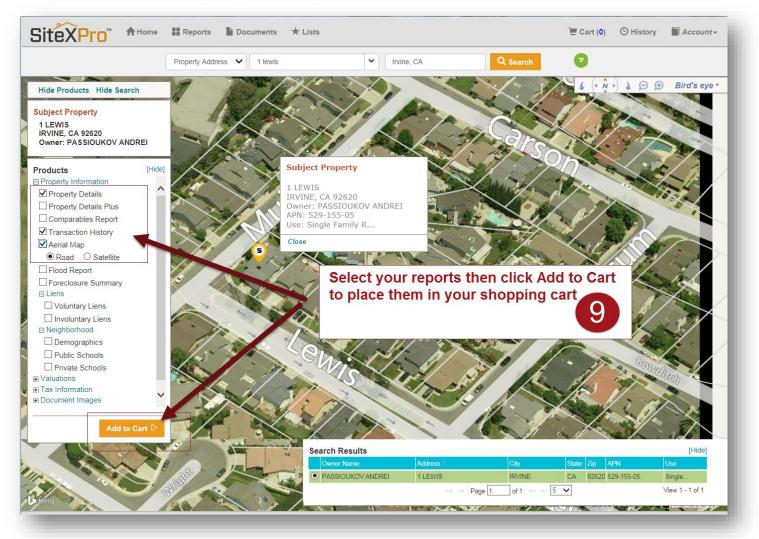






9. Search for a Property – Select Your SiteXPro Report(s) – Add to Cart

On the **Reports Tab**, select the reports you wish to purchase and click the **Add to Cart button**.

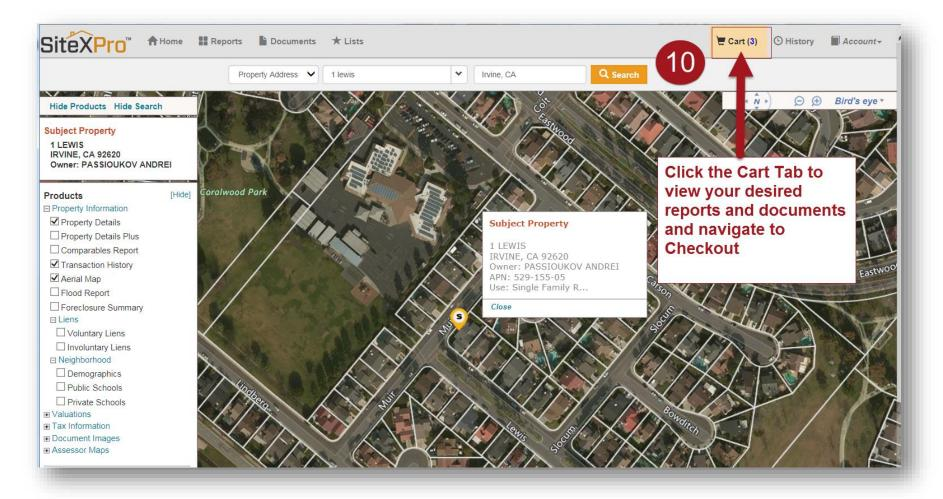






10. Get Ready to Checkout Your Cart Items

Click on the Cart Tab to open your Cart and begin Checkout.







11. Click the Purchase Button

On the Cart page, you can review your items before clicking the **Purchase button**. When you click the Purchase button, your information will transfer to our credit card payment merchant - Payeezy.

Shopping Cart		(11)		the Purchase button art the payment
Products				ess for entering your it card information
1 LEWIS, IRVINE CA 🗙				
Property Details		\$2.2	5 Remove	
Transaction History		\$3.2	0 Remove	
Aerial Map		\$0.9	0 Remove	
		*Total Amount: \$6.3 Amount displayed is estima	5 ate. Actual charges may be les	15.
	Empty Cart	Continue Shopp	ing Purc	chase
		ase button will direct you to our secure p ted to SiteXPro after authorization of pa		





12. Enter your Credit Card Information using Payeezy – First Data Corp

Confirm your Order's Total Amount is correct before paying with your credit card and completing the reCAPTCHA security ("I am not a robot").

SiteXPro Shoppin	g Cart	
Review Your Orde	r	
Order Number SP327440706074837 Total Amount: USD	6.35	Confirm your payment amount is correct before paying with your credit
Pay With Your Cre	edit Card	card
Credit Card Number		
Expiry Date (MMYY)		
Verification	reCAPTCHA Privacy - Terma	
Pay With Your Credit Card		
Your private information is secur encrypted and exchanged with a		ets Layer), the leading security protocol on the Internet. Information is
We respect your privacy. We wil	l pass your name, address o	r e-mail address on only to the merchant.
		Secure Payment provided by First Data Corp.





13. Your Order is Complete – Confirm Order in Batch Summary Report

Using the **Batch Summary Report** that appears after your purchase is complete, you can check your order's contents (Subject Property Address) and make sure all of your purchased reports are complete.

Property Details Transaction History Aerial Map BLACK KNIGHT FINANCIAL SERVICES		Complete Complete Complete	perty	/ Notaila
Aerial Map		Complete	perty	/ Notaila
BLACK KNIGHT			perty	/ Notaila
Ser.		SiteX [™] Pro	perty	/ Notaila
Subject Property Locati Property Address 1 LEV		Verify that your order is	in a 4h a	Report Date: 07/06/201 Order ID: R011144
<i>n</i> 1	E, CA 92620-3363	complete and correct us Batch Summary Report	-	ele Ferreile Desidential
,	GE COUNTY IIS, IRVINE, CA 92620-3363	Batch Summary Report		gle Family Residential 9-155-05





14. View Your Report Orders on the History Tab

All of your ordered reports can be found on the History tab. You can view your orders (View Order) or Email your reports (Email Order).

GiteXPro	J									
Search by	•				Search D		14			
			14	Page 1 of 1 >> >	25 ▼				Vie	w 1 - 10 of 1
Product	Ordered On 🧅	Address / List Name / Doc	ument Name	Owner Name / Document #		Client Ref II Or	der#Statu	IS		
Aerial Map	07/06/2016 08:	1 LEWIS, IRVINE, CA 926	20	PASSIOUKOV, ANDREI GLUCH	K, JILLIAN	RO	11144 Com	plete	View Order	Email Orde
Transaction History	07/06/2016 08:	1 LEWIS, IRVINE, CA 926	20	PASSIOUKOV, ANDREI GLUCI	K, JILLIAN	RO	11144 Com	plete	View Order	Email Orde
Property Details	07/06/2016 08:	1 LEWIS, IRVINE, CA 926	20	PASSIOUKOV, ANDREI GLUCI	K, JILLIAN	RO	11144 Com	plete	View Order	Email Orde
ValueSure™	06/07/2016 07:	1682 N LOS ROBLES AVE	E, PASADENA, CA 9	BRIGHT EYVONNE EYVONNE	BRIGHT TRU:	RO	11097 Com	plete	View Order	Email Orde
Voluntary Liens	06/06/2016 04:	1692 N LOS ROBLES AVE	E, PASADENA, CA 9	MOLINA LIBORIO		RO	11095 Com	plete	View Order	Email Orde
Comparables Report	06/06/2016 04:	1692 N LOS ROBLES AVE	E, PASADENA, CA 9	MOLINA LIBORIO		RO	11095 Com	plete	View Order	Email Orde
Foreclosure Summary	06/06/2016 04:	1692 N LOS ROBLES AVE	E, PASADENA, CA 9	MOLINA LIBORIO		RO	11095 Com	plete	View Order	Email Orde
Transaction History	06/06/2016 04:	1692 N LOS ROBLES AVE	E, PASADENA, CA 9	MOLINA LIBORIO		RO	11095 Com	plete	View Order	Email Orde
Property Details Plus	06/06/2016 04:	1692 N LOS ROBLES AVE	E, PASADENA, CA 9	MOLINA LIBORIO		RO	11095 Com	plete	View Order	Email Orde
Property Details	06/06/2016 04:	1692 N LOS ROBLES AVE	E, PASADENA, CA 9	MOLINA LIBORIO		RO	11094 Com	plete	View Order	Email Orde





15. Check Your Inbox for Your Credit Card Receipt

A receipt of your Credit Card purchase has been sent to your E-mail Address.

Wed 7/6/2016 8:08 AM		
SiteXPro <no_reply@sitexpro.com></no_reply@sitexpro.com>		
Auth Code: ET161071, Order B0005649 has been processed		
0		
If there are problems with how this message is displayed, click here to view it in a web b	rowser.	
Dear Customer,		
Thank you for your purchase! Credit Card charge date 7/6/2016		
This is a receipt for the purchase of:		
The following reports which were created at SiteXPro.com:		
1 LEWIS, IRVINE, CA 92620		
Property Details	\$2.25	
Transaction History	\$3.20	
Aerial Map	\$0.90	
Total Cost	\$6.35	
Click here to access your SiteXPro.com report	\$6.35	
Thank you for your business, On your e-mail receipt, you ca	n verify	
SiteXPro Customer Care 877.436.3282 Option 2 that your order is correct as w	ell as	
Customer Care@SiteXPro.com	on the	
link provided		
Black Knight Financial Services 121 Theory, Ste 100		
Irvine, CA 92617		
This is a system generated email. Please do not reply to this message.		





Statement of Confidentiality

The information contained in or supplied with this document is submitted solely for the purpose of evaluating the products and services of Black Knight Financial Technology Solutions, LLC. its affiliates and/or subsidiaries (collectively, "Black Knight"). The information contained in or supplied with this document, in its entirety, is the confidential and proprietary information of Black Knight, and it may not be copied by or disclosed to any person or entity (other than to the intended recipient), without the prior written consent of Black Knight. With or without Black Knight's prior written consent, Black Knight accepts no liability whatsoever for any consequences arising from the reproduction of the information contained in or supplied with this document, by the intended recipient, or by any other person or entity, with or without Black Knight's express prior consent. The intended recipient shall not use any part of the information contained in, or supplied with this document, in any way to the competitive disadvantage of Black Knight, and will take all steps designed to assure its compliance with this provision.

This proposal is neither an offer nor intended by Black Knight, upon acceptance by the intended recipient, or otherwise, to create a binding agreement with Black Knight. Such an agreement shall be reflected only by a definitive contract, executed by both parties.

Trademarks

All trademarks are the property of their respective owners. Company, product and service names used within or supplied with this document may be trademarks or service marks of other persons or entities.

Copyright

Copyright © 2016 Black Knight Holdings, Inc., its affiliates and/or subsidiaries 601 Riverside Avenue Jacksonville, Florida 32204, USA

All rights reserved.